Heswall Primary Spring Survey 2018

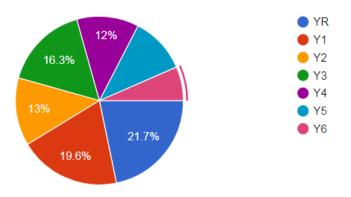
This survey was conducted on three successive parents' meeting evenings. It was also on the school website and emailed directly to those parents that have provided us with their email addresses. Parents were able to answer the questions anonymously, revealing only the class that their child is in. We are pleased that the response has once again been extremely positive.

There was a broad range of responses from parents of children in most classes.

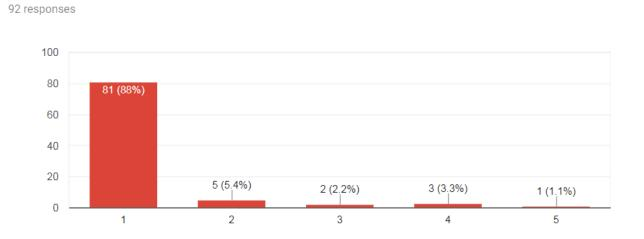
What class is your child in?

My child feels safe at school

92 responses



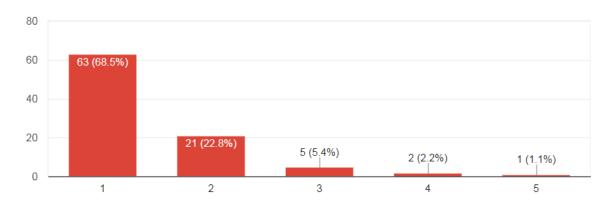
Reception parents were the best at filling out the survey this time!



Approximately 93% of parents stated that their child feels safe in school.

My child is making good progress.

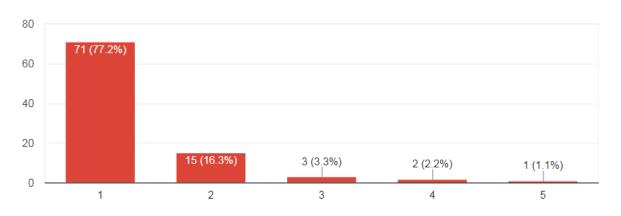
92 responses



A large majority of approximately 91% of parents stated that they felt their child was making good progress.

My child is taught well in this school.

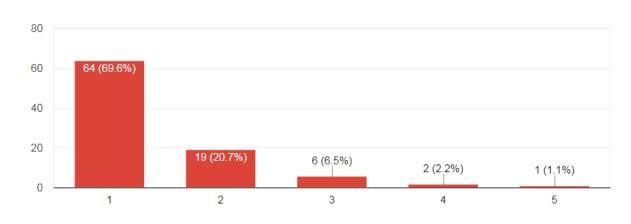
92 responses



An overwhelming majority of 94% of parents feel that their child is taught well in this school.

There is a good standard of behaviour in this school.

92 responses

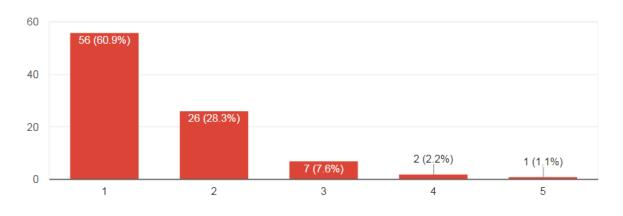


A large majority of 90% of parents feel that there is a good standard of behaviour in this school.

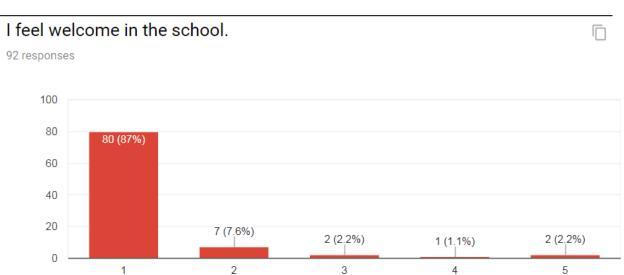
 \Box

This school keeps improving.

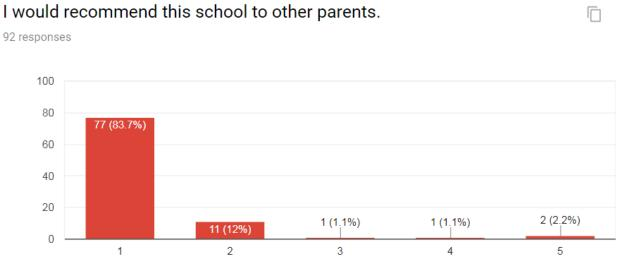
92 responses



A large majority of 89% of parents feel that the school is improving.



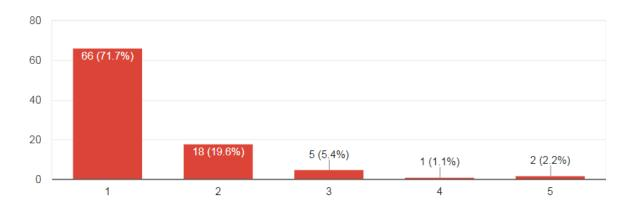
A large majority of 89.2% of parents feel welcome in the school.



A large majority of 96% of parents would recommend this school to other parents.

One of the school's strengths is the way it nurtures the children?

92 responses

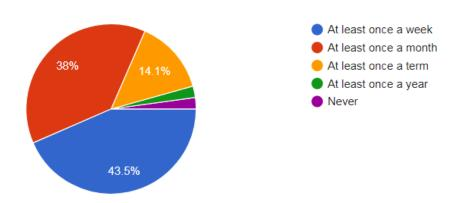


A large majority of 91% of parents think that one of the school's strengths is the way we nurture children.

Do you look at the school website?

92 responses

90 responses



Most parents regularly look at the website. 43.5% visit it at least once a week. A small minority of 2.2% have never visited the school website.

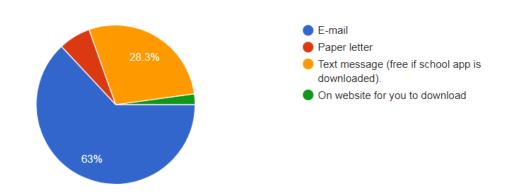
A question about the eSchools app that we are using to keep you more informed about school.

1 know about it and already use it
1 know about it but don't use it
1 don't know about it but I will download it now for future use
1 don't know about it and I will not download it

Ē

How would you prefer us to send information e.g. newsletters to you? (we currently use all methods)

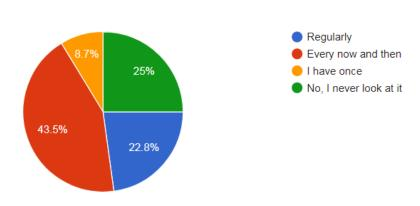
92 responses



A majority of 91% parents would like to receive newsletter by e-mail or text message.

Do you look at the school Twitter feed either on Twitter or via the school website?

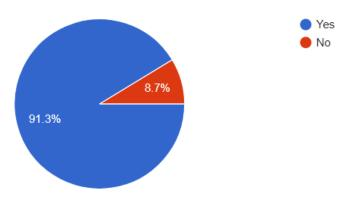
92 responses



25% of the parents surveyed have never looked at the school's Twitter feed although approximately 57% of the parents have visited at some stage.

Do you feel that the school communicates effectively with parents?

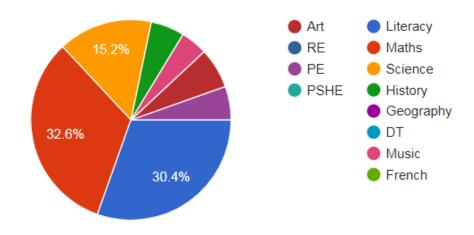
92 responses



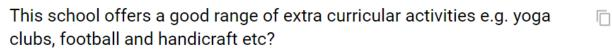
A large majority of 91.3% of parents feel that the school communicates effectively with parents.

What is your child's favourite area of learning?

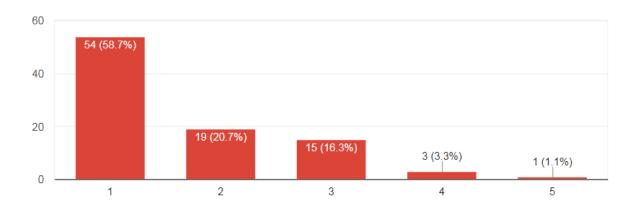
92 responses



Maths was the winner in terms of what our parents feel is their child's favourite subject for the second year in a row!



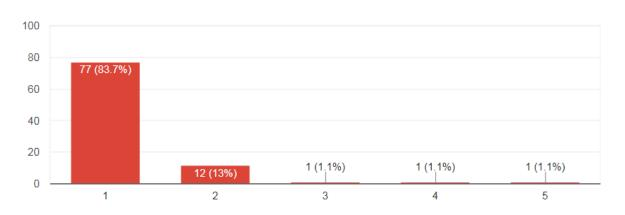
92 responses



A majority of 79% believe the school offers a good selection of extra curricular activities.

I value the school's enrichment activities e.g. special theme days such as World Book Day, Sports Relief, Rainforest Rainshows, visits from school theatres and lots of other events.

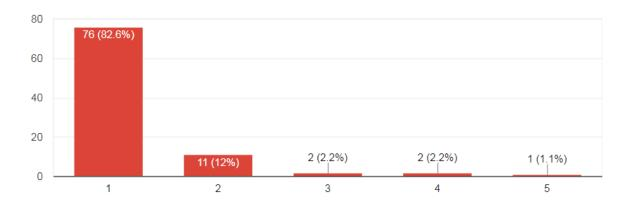
92 responses



97% of parents value the school's enrichment activities.

I am pleased to be able to say, "My child goes to Heswall Primary."

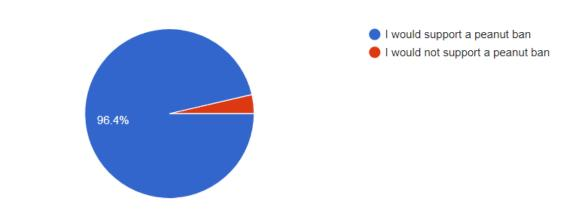
92 responses



95% of our parents are pleased to be able to say that their child goes to Heswall Primary.

For emergency health reasons, if we were to ban peanuts and products containing peanuts due to a very severe and life threatening allergy, would you support this?

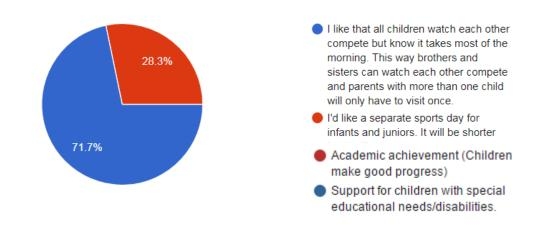
83 responses



96.4% of parents would support a peanut ban in the case of a severe and life threatening allergy. There are less responses as this question was added after the beginning of the survey.

Finally, a question about sports day.

92 responses



71.7% of parents would like to keep sports day as it currently is. We recognise that 28% of the parents that completed the survey would like it run differently.

Thank you to everyone who completed the survey. We will use this information to drive forward future school improvement.